

KAMADO TRANSPORTER INSTRUCTION MANUAL

YAKINIKUGRILL.COM



BEFORE YOU START ASSEMBLING

Do not use a box cutter to open the packaging.

Assembling the Kamado transporter is a job for two people. Do not try this alone; ask someone to help you.

Assemble the Kamado transporter on a soft surface (such as a carpet, blanket, or grass) to avoid damaging the product.

Lifting a Kamado is a two-person job.

Please take the time to read the safety tips carefully.

If you have any questions regarding the assembly of the Kamado transporter, please contact the YAKINIKU^ \otimes head office.

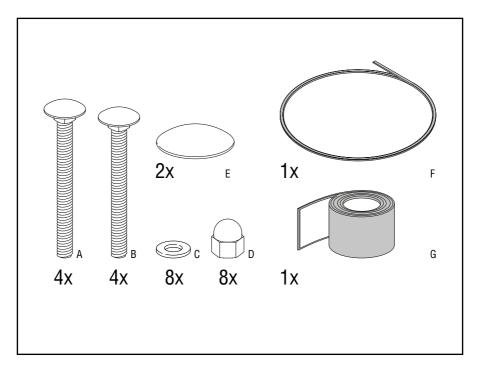


© YAKINIKU B.V. All rights reserved worldwide. No part of this document may be reproduced or transmitted in any form or by any means, digital, electronic, mechanical, photocopying, recording or otherwise, without the prior written permission of YAKINIKU®. All images and materials are protected by © copyright and all rights are reserved in any medium and in any form of reproduction worldwide. Any use of these materials, including reproduction, modification, distribution or republication, without the prior written consent of YAKINIKU® B.V. is strictly prohibited. YAKINIKU®, including the YAKINIKU® logo, are trademarks and/or registered trademarks of YAKINIKU® B.V. in the Netherlands and other countries worldwide. All rights reserved worldwide. Warning: The unauthorised reproduction or distribution of this copyrighted work is illegal. Criminal copyright infringement, including infringement without monetary gain, is investigated and is punishable by up to five years in federal prison and a fine of €350,000.

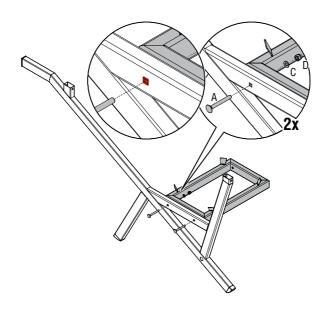


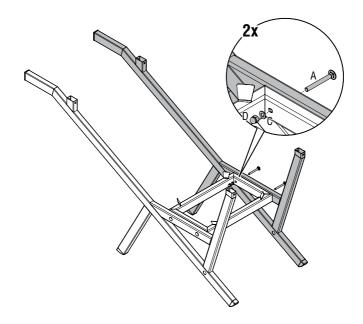
KAMADO TRANSPORTER

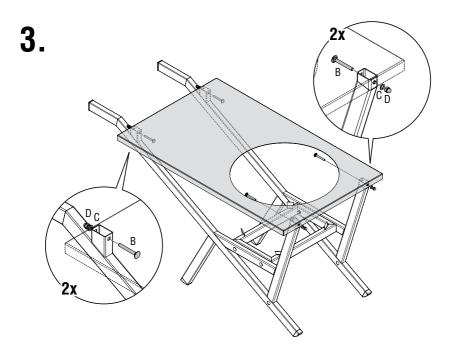
Art. no. 190073

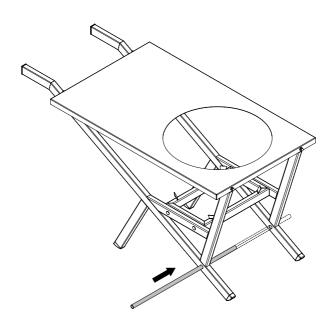


1.

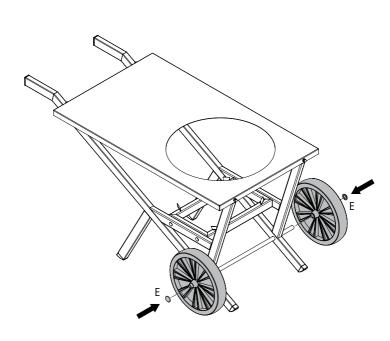


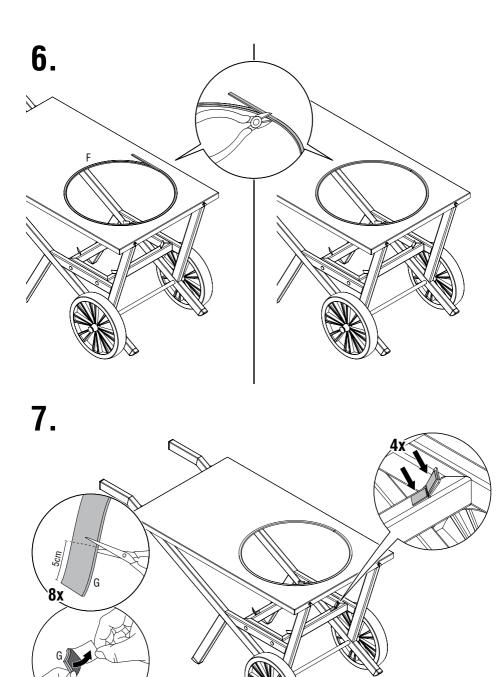






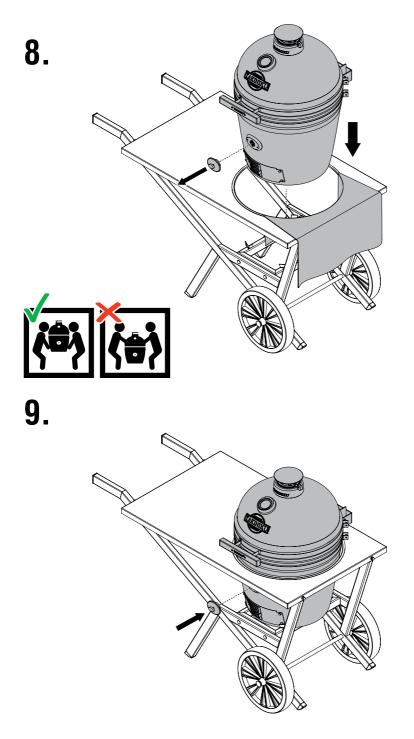
5.






7

8x



10.





YAKINIKU® B.V. LANGE REKSESTRAAT 19B 4538 AZ TERNEUZEN THE NETHERLANDS +31 (0)88 688 0600 YAKINIKUGRILL.COM

